


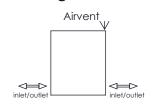
STANZA 18 260 Front View 160 **Installation Accesories:** 130 Top View







Fitting Position:



All Dimension are in mm Max.Working Pressure = 5 Bar Max.Working Temprature=95° C Inlet / Outlet : 1/2" BSP